

## **DURA-TOP**

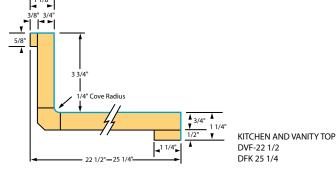
DURA-TOP...a contemporary design featuring self edge front and cove self edge backsplash. This refreshing style blends beautifully with today's modern appliances to enhance the beauty of any kitchen.

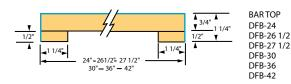
DURA-TOP ... a form of simplicity manufactured with precision, unsurpassed quality and integrity...the trademark of the nation's #1 manufacturer of kitchen countertops.

## Features

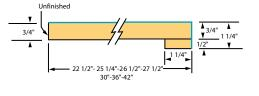
- 1 1/4" self edge front nose, contemporary look.
- 1/4" cove radius for easy cleaning.
- 3/8" scribe for fitting out-of-square walls.
- 1 1/4" front build-up for floating countertop installation.
- Kitchen and vanity tops feature 3 3/4" backsplash.

- 26 1/2" standard bars are self edge both sides.
- Wide bars are self edge both sides.
- Narrow bars are self edge both sides.
- Flat deck tops are self edge front, raw back side.









FLAT DECK TOP DFFV-22 1/2 DFFK-25 1/4 DFFB-26 1/2 DFFB-27 1/2 DFFB-30 DFFB-36 DFFB-42

